

CANTER 9C18 DUONIC® 2.0 LHD

MODEL / VEHICLE TYPE		9C18			
Cab type / crew			Comfort, sir	ngle cab / 3	
Model variant		46917512	46917712	46917812	46917915
FUSO model code		FECX1EL3SEUY	FECX1GL3SEUY	FECX1HL3SEUY	FECX1KL3SEUY
DIMENSIONS (MM)					
Wheelbase		3400	3850	4300	4750
Overall length		6055	6730	7230	7780
Cab length		1625			
Width overall		2135			
Cab width		1995			
Height overall		2230 2225		225	
Track width	Front / rear	1665 / 1670			
Frame height (at end of frame)		845	850	8	45
Ground clearance		185			
Cab to rear axle		2875	3325	3775	4225
Cab to end of frame		4345	5020	5520	6070
Maximum body length**		4985	5725	6470	7210
Frame width		850			
Front overhang		1185			
Rear overhang		1395	1695	1745	1845
Front axle to front of body		625			
Recommended distance cab to body		100			
WEIGHTS (KG)					
Empty weight*		2565	2600	2615	2655
	Front* / rear*	1590 / 975	1570 / 1030	1605 / 1010	1640 / 1015
Minimum vehicle weight		2565	2600	2615	2655
Gross vehicle weight / gross combination weight		8550 / 12050			
Axle loads*	Front / rear	3100 / 5800			
Towed weight	Braked / unbraked	3500 / 750			
Chassis load bearing capacity*		5985	5950	5935	5895
CALCULATED OUTPUT					
Maximum speed	km/h	129			
Minimum turning circle (m)	Kerb to kerb	12.2	13.8	15.2	16.6
	Wall to wall	13.8	15.2	16.6	18.0

^{*}The weight refers to the base vehicle (European series, including coolant, oil, 90% fuel, tyre sealant, tools and driver with 75 kg) without optional equipment. If any optional equipment is added, the weight changes accordingly. ** Calculated maximum value which should be checked depending on the body and application.

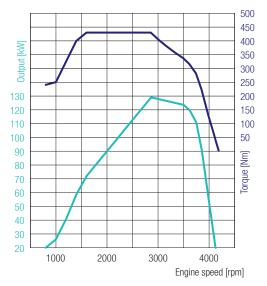
Subject to change without notice. All data is approximate. The illustrations may contain accessories and items of optional equipment which are not part of the standard specification. The data sheet may contain product types and support services not

61 As of December 2021

available in certain countries.







4P10 – 129 kW (175 PS) 430 Nm@1600 rpm 129 kW@2865 rpm

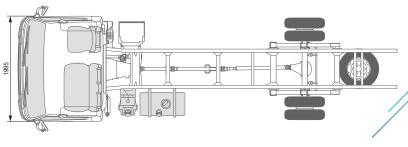
CANTER 9C18 DUONIC® 2.0 LHD

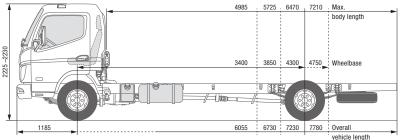
ENGINE (EURO VI)					
Туре	Water-cooled four-stroke diesel engine with turbocharger, intercooler and direct injection				
No. of cylinders	4/in-line				
Capacity			2998 cm ³		
Peak output			129 kW (175 hp) / 2865 rpm		
Rated torque	430 Nm / 1600 rpm				
Diesel particulate filter	Service life approx. 300,000 km				
Alternator	Alternating current 12 V, 140 A				
Exhaust gas aftertreatment	SCR + DPF				
PTO (optional)	Туре	31 kW with flange	62 kW with flange	31 kW for directly connected pumps	
	Torque at peak output [Nm]:	196 Nm	392 Nm	196 Nm	
	Gear ratios	1:0.655	1:0.727	1:0.651	
	Engine speed at peak output		1500 rpm		
POWERTRAIN					
Transmission	Model	DUONIC® 2.0: Automated transmission with dual clutch, 6 forward speeds and 1 reverse gear			
	Gear ratio	5.397 - 3.788 - 2.310 - 1.474 - 1.000 - 0.701 - reverse 5.397			
Rear axle gear ratio	Ratio	5.714			
CHASSIS					
Front axle / rear axle	Model	F350T / R035T			
	Load-bearing capacity front/rear	3100 kg / 5800 kg			
Tyres		205/75R17.5C 124/122M			
		Twin tyres at rear, tyres with optimised rolling resistance			
Wheel		17.5 x 6.00 - 127 - 6 wheel bolts			
Steering		LHD			
		Recirculating-ball steering with power assist, tilting telescopic steering column with steering-wheel lock			
Brake	Service brake	Hydraulic with vacuum power assist, dual-circuit with load-dependent brake proportioning valve at rear wheels			
	Front / rear	Disc brake (252 x 40)			
	Parking brake	Mechanical expanding brake on drive shaft at rear of transmission			
	Auxiliary brake	Exhaust brake (50 kW)			
Suspension	Front / rear	Semi-elliptic leaf spring with shock absorber and stabiliser			
Frame	Туре	Ladder-type frame with reinforcements and crossmembers			
Fuel tank capacity		100 litres			
Electrical system – batteries			12 V (100 AH - 760 A(EN))		

As of December 2021 62









CANTER 9C18 DUONIC® 2.0 **RHD**

MODEL / VEHICLE TYPE			90	18	
Cab type / crew	,	Comfort, single cab / 3			
Model variant		46917522	46917722	46917822	46917925
FUSO model code		FECX1ER3SEUY	FECX1GR3SEUY	FECX1HR3SEUY	FECX1KR3SEUY
DIMENSIONS (MM)					
Wheelbase		3400	3850	4300	4750
Overall length		6055	6730	7230	7780
Cab length		1625			
Width overall		2135			
Cab width		1995			
Height overall		2230 2225			25
Track width	Front / rear		1665 /	1670	
Frame height (at end of frame)		845	850	84	45
Ground clearance		185			
Cab to rear axle		2875	3325	3775	4225
Cab to end of frame		4345	5020	5520	6070
Maximum body length**		4985	5725	6470	7210
Frame width		850			
Front overhang		1185			
Rear overhang		1470	1695	1745	1845
Front axle to front of body		625			
Recommended distance cab to body		100			
WEIGHTS (KG)					
Empty weight*		2565	2600	2615	2655
	Front* / rear*	1590 / 975	1570 / 1030	1605 / 1010	1640 / 1015
Minimum vehicle weight		2565	2600	2615	2655
Gross vehicle weight / gross combination weight		8550 / 12050			
Axle loads*	Front / rear	3100 / 5800			
Towed weight	Braked / unbraked	3500 / 750			
Chassis load bearing capacity*		5985	5950	5935	5895
CALCULATED OUTPUT					
Maximum speed	km/h	129			
Minimum turning circle (m)	Kerb to kerb	12.2	13.8	15.2	16.6
	Wall to wall	13.8	15.2	16.6	18.0

^{*} The weight refers to the base vehicle (European series, including coolant, oil, 90% fuel, tyre sealant, tools and driver with 75 kg) without optional equipment. If any optional equipment is added, the weight changes accordingly. ** Calculated maximum value which should be checked depending on the body and application.


Subject to change without notice. All data is approximate. The illustrations may contain accessories and items of optional equipment which are not part of the standard specification. The data sheet may contain product types and support services not

63 As of December 2021

available in certain countries.







4P10 – 129 kW (175 PS) 430 Nm@1600 rpm 129 kW@2865 rpm

CANTER 9C18 DUONIC® 2.0 RHD

ENGINE (EURO VI)						
Туре	Water-cooled four-stroke diesel engine with turbocharger, intercooler and direct injection					
No. of cylinders		4/in-line				
Capacity		2998 cm³				
Peak output			129 kW (175 hp) / 2865 rpm			
Rated torque	430 Nm / 1600 rpm					
Diesel particulate filter		Service life approx. 300,000 km				
Alternator	Alternating current 12 V, 140 A					
Exhaust gas aftertreatment		SCR + DPF				
PTO (optional)	Туре	31 kW with flange	62 kW with flange	31 kW for directly connected pumps		
	Torque at peak output [Nm]:	196 Nm	392 Nm	196 Nm		
	Gear ratios	1:0.655	1:0.727	1:0.651		
	Engine speed at peak output		1500 rpm			
POWERTRAIN						
Transmission	Model DUONIC® 2.0: Automated transmission with dual clutch, 6 forward speeds and 1 reverse gear					
Transmission	Gear ratio	5.397 - 3.788 - 2.310 - 1.474 - 1.000 - 0.701 - reverse 5.397				
Rear axle gear ratio	Ratio	5.714				
-	ridio		GW 11			
CHASSIS						
Front axle / rear axle	Model	F350T / R035T				
	Load-bearing capacity front/rear	3100 kg / 5800 kg				
Tyres		205/75R17.5C 124/122M				
		Twin tyres at rear, tyres with optimised rolling resistance				
Wheel		17.5 x 6.00 - 127 - 6 wheel bolts				
Steering		RHD				
		Recirculating-ball steering with power assist, tilting telescopic steering column with steering-wheel lock				
Brake	Service brake	Hydraulic with vacuum power assist, dual-circuit with load-dependent brake proportioning valve at rear wheels				
	Front / rear	Disc brake (252 x 40)				
	Parking brake	Mechanical expanding brake on drive shaft at rear of transmission				
	Auxiliary brake	Exhaust brake (50 kW)				
Suspension	Front / rear	Semi-elliptic leaf spring with shock absorber and stabiliser				
Frame	Type	Ladder-type frame with reinforcements and crossmembers				
Fuel tank capacity		100 litres				
Electrical system – batteries			12 V (100 AH - 760 A(EN))			

As of December 2021 64